2020 Annual Report **POWERING** *POSSIBILITIES*



A Touchstone Energy[®] Cooperative K

"Powering Possibilities is such a fitting theme. I continue to witness steadfast commitment from ECI REC's management team, employees, and directors, and it is second to none. Their dedication to serve the members results in a strong and productive cooperative."

STEVE RAU, BOARD PRESIDENT





STEVE RAU, President TERESA FLOYD, CEO

2020 President & CEO Message **POWERING POSSIBILITIES**

LAST YEAR WAS MARKED not only by its challenges, but also by how we met them. We're proud of the unwavering progress ECI REC made in 2020. We witnessed our employees' grit and commitment to overcoming whatever came their way. At no time was this clearer than in the face of the August 10 derecho that crippled our distribution system, compromising hundreds of poles, several miles of line, and power to 10 substations. We are profoundly thankful everyone returned home safely to their families and humbled by the ECI REC team's loyalty and service to our members.

The path forward was not straight in 2020. As we all adjusted to new realities brought on by COVID-19, ECI REC strove to help you maintain some sense of normalcy by delivering safe, reliable power. Our employees did all they could to safely serve our members and operate business as usual. This is evident as we wrapped the 2016–2020 Construction Work Plan and returned patronage dividends to our membership. And the list goes on, as you can see in the Highlights on page 4 and the Notable Numbers on pages 6–7.

Like last year, our Annual Meeting of the Members will be held virtually in 2021. It remains important to protect the health of our members and employees. Members will again have the option to cast their ballot online or via mail. There is a longer voting window this year. For more details on voting and attending the June 17 meeting, see the inside cover of the *Heartland Link*.

Because ECI REC is owned by the members we serve, it is important we conduct official business, provide a democratic election for our Board of Directors, and share financial and operational details every year. We thank you for your patience and understanding during this unusual time, and we hope to return to our normal format next year.

We also work to keep our members informed about ECI REC through several channels, including the *Heartland Link*, e-newsletters, Facebook, ecirec.coop, bill inserts, and newspaper ads. An informed and educated membership is in our best interest as a locally owned cooperative.

Financials

STATEMENT OF REVENUE AND EXPENSE

STATEMENT OF REVENUE AND EXTENSE		
REVENUE	2020	2019
Operating Revenue and Patronage Capital	\$21,410,155	\$22,168,411
EXPENSE		
Purchased Power		\$12,789,745
Distribution Expenses - Operations		\$2,103,732
Distribution Expenses - Maintenance	. \$598,222	\$576,487
Customer Accounts Expense	. \$422,412	\$451,897
Customer Service & Informational Expense		\$370,547
Administrative & General Expense		\$1,400,455
Depreciation		\$2,330,699
Taxes - Property & Other		\$22,156
Interest on Long-Term Debt		\$1,246,943
Other Deductions & Interest Expense		\$53.703
TOTAL EXPENSE.		\$21,346,364
		321,340,304
Operating Margins	¢952 001	\$822,046
Non-Operating Margins		\$79,950
Generation & Transmission Capital Credits		\$919,440
Other Capital Credits & Patronage Dividends		\$181,754
Total Operating & Non-Operating Margins	\$2,143,979	\$2,003,190
BALANCE SHEET		
BALANCE ONLET		
ASSETS	2020	2019
Current Assets & Other Debits	\$14 984 674	\$16,021,449
Fixed Assets (Net Utility Plant)	\$62 251 036	\$58,583,727
Total Assets & Other Debits	\$77 925 710	\$74,605,176
		\$14,003,110
LIABILITIES		
	¢4.075.004	¢4.052.000
Total Current & Accrued Liabilities	\$4,275,991	\$4,053,269
Total Fixed Long-Term Debt & Deferred Credits	\$35,603,332	\$34,707,310
Total Margins & Equities	\$37,356,387	\$35,844,597
Total Liabilities & Other Credits	\$77,235,710	\$74,605,176
COMPARATIVE OPERATING STATISTICS		
Miles of Line Energized		2,284
New Services Connected		131
Total Services in Place		9,664
kWhs Purchased from CIPCO		229,847,033
Cost Power Purchased	\$11,957,503	\$12,773,834
Percent Line Loss	4.71%	4.68%
OPERATING REVENUE	\$21,385,016	\$22,106,074
Average kWhs Used per Month per Consumer	1.998	2,046
Average Monthly Bill		\$206.46
Average Cost per kWh to Consumer		\$0.1009
		+0.1000
LOAN FUNDS		
CFC	\$34 264 811	\$33,294,380
Other		\$871.933
	· · · ·	1 - 7
Total Loan Funds	\$35,088,340	\$34,166,313
Consumer accounts, 20	020 REC D	OLLARS
Jointo, and		
4% Interest AI WORK FOR YOU		
● ¹⁷ 6 %		
THE REPORT OF THE PROPERTY DATE OF THE PROPERTY OF THE PROPERTY DATE OF THE PROPERTY		
THE UNITED STATES OF AMERICA		
E 62800998 L		
3.12 117 B	WASHINGTON, D.	· 12
	1000	

Depreciation, taxes and administrative

neral exp

18%

Operations

12%

ntenance

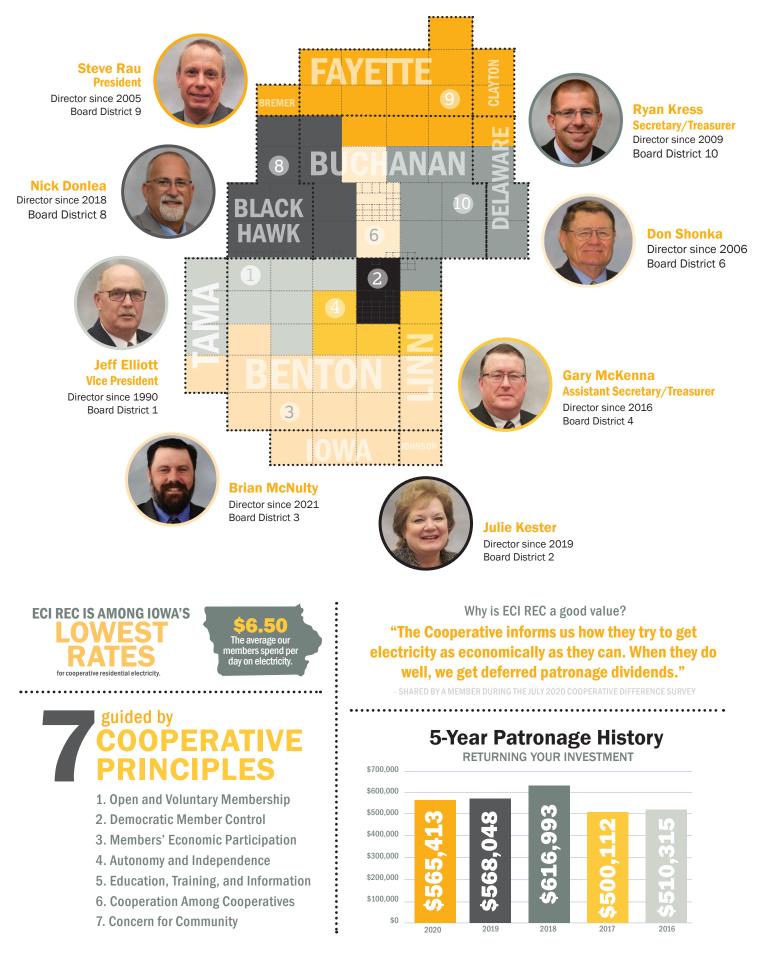
margins

Cost of

power

56%

Your District Map & Board of Directors



2020 Highlights

KEEPING THE LIGHTS ON

- » The front lobby at our Urbana Headquarters was remodeled in 2020. The under-used space was transformed into a smaller, more secure lobby/front counter area and an allemployee training and meeting room.
- » In 2020, the world was rocked by the COVID-19 pandemic. At ECI REC, we worked hard to keep the power flowing, while implementing health and safety protocols to protect our team and our members.
- » In May, ECI REC crews upgraded the Sumner substation transformer from a 5 MVA to a 10 MVA. Due to economic growth on the south side of Independence, a larger capacity transformer was needed.
- » On August 10, a derecho with hurricane-level winds ripped across the Midwest. In the ECI REC service territory, the southern district was hit hardest.
 - » At the peak, over 4,000 member-accounts (meters) were without power. ECI REC lost transmission power to 10 of the 12 substations that serve this area.
 - » Power was restored to all accounts that were safe to energize by August 16.
 - » ECI REC's crews continue to rebuild services damaged by the storm.
- » The 2020 outage time per member-account was 848 minutes with the derecho factored in. Without the derecho, the average outage time was 52 minutes per memberaccount. Over the past four years, the average time was 70.75 minutes per member-account.
- » Between 2019 and 2020, ECI REC replaced 1,391 fuse cutouts, enhancing the reliability of our distribution system.
- » In 2020, 51 miles of distribution line was replaced—34.3 miles of overhead and 16.7 miles of underground line.
- » MJ Electric finished construction of the new Van Horne substation the first week of December. This substation is located along the Highway 30 four-lane project.

COOPERATIVE DIFFERENCE

- » At the May meeting, the ECI REC Board of Directors approved the retirement of \$565,413–100% (\$465,413) of 2005 margins and 11.75% (\$100,000) of 2016 margins—to members of the Cooperative.
- » At the virtual 25th Annual Meeting of the Members, Jeff Elliott (District 1) and Steve Rau (District 9) were re-elected to serve another three-year term on the Board of Directors.
- » Our members participated in the American Customer Satisfaction Index Cooperative Difference Survey. On a scale of 10, ECI REC scored 8.34 as being a "good value for the money spent."
- » CEO Steve Marlow retired in August 2020. He served our membership for over 39 years, including 7 years as CEO. Teresa Floyd was welcomed as our next CEO. She's been part of the ECI REC team for 28 years, and she served as manager of finance before stepping into the role of CEO.
- » Our redesigned website was launched in September.
- » Longtime Board Director Allen Albers retired after 35 years serving the Cooperative and its members.

LOOKING OUT FOR YOU

- » On December 17, 2019, the House of Representatives passed the RURAL Act. This legislation protects more than 900 electric cooperatives across the nation from losing their tax-exempt status when they accept government grants for disaster relief, broadband service, and other programs that benefit cooperative members.
- » In 2020, ECI REC staff and Board members advocated for a balanced approach in addressing energy issues like increased safety, rural economic development opportunities, service territory laws, and more.

ENERGY WISE

- » In January, ECI REC released the 2020 details for our extensive energy efficiency rebate programs, which target residential, agricultural, and commercial members.
- » Per month in 2020, an average of 77 ECI REC members contributed an average of \$50.00 each to support the production of renewable energy in Iowa. Member support for the year totaled \$3,817.80.
- » ECI REC encouraged members to consider switching from gas-powered tools and appliances to electric. Many consumers are making the switch, because electricity is a cheaper, greener, and smarter way to meet energy needs. This trend is called "beneficial electrification."

COMMUNITY CONNECTED

- » ECI REC co-sponsored a USDA Rural Economic Development Loan and Grant with the Iowa Area Development Group. A \$480,000 Ioan was granted to Pipho and Gingrich Family Dentistry, a new clinic in Dysart. For this project and others, ECI REC was recognized with the IADG Impact Award for community development.
- » ECI REC awarded \$1,000 scholarships to 10 graduating seniors.
- » In 2020, ECI REC gave \$57,225 to 36 causes, including \$20,000 to the Benton County Disaster Recovery Coalition, a nonprofit organization that meets the needs of community members affected by disaster.
- » Sixty-nine members donated \$6,520 to our RECare program, which assists low-income members in paying for heating bills and winterizing their homes.

SAFETY

- » Member Service Technician John Tegler presented demonstrations on electric safety for the fall Progressive Ag Safety Day held at the Benton County Fairgrounds.
- » All ECI REC lineworkers passed their annual pole-top rescue course. The timed exercises ensure each lineworker can safely secure and lower an injured or stranded teammate manually with a rope, clips, and cables, or by lowering the teammate using the truck bucket.



ECI REC Staff



Teresa, 29 years CEO



Bryce, 4 years Lineworker



Robert, 9 years Information Services Technician



Nathan, 14 years Information Services Manager



Scott, 7 years Engineering Technician



Brian, 22 years Line Foreman



Mike, 23 years Inventory/Maintenance Technician



Holly, 14 years Member Service Representative



Colton, 3 years Apprentice Lineworker



Jared, 9 years Lineworker



Robin, 10 years Cost Accounting Clerk



Travis, 18 years Lineworker



Katie, 2 years Human Resource Director



Adam, 21 years Member Service Manager



Braxton, 4 years Lineworker



Ben, 16 years Lineworker



Dave, 26 years Engineering Design Technician



Dane, 7 years Lineworker



Tom, 30 years Operations Manager



Doug, 23 years SCADA Technician



Molly, 20 years Member Service Representative



Tanya, 7 months Member Service Representative



Pat, 31 years Engineering Design Technician



Kelly, 22 years Member Service Supervisor



Jennifer, 25 years Manager of Finance



Cole, 5 years Lineworker



Josh, 3 years Lineworker



Lisa, 19 years Manager of Communications



Steve Marlow, 39 years (retired)



Scott, 9 years Inventory/Maintenance Technician



Teresa, 42 years Operations Assistant



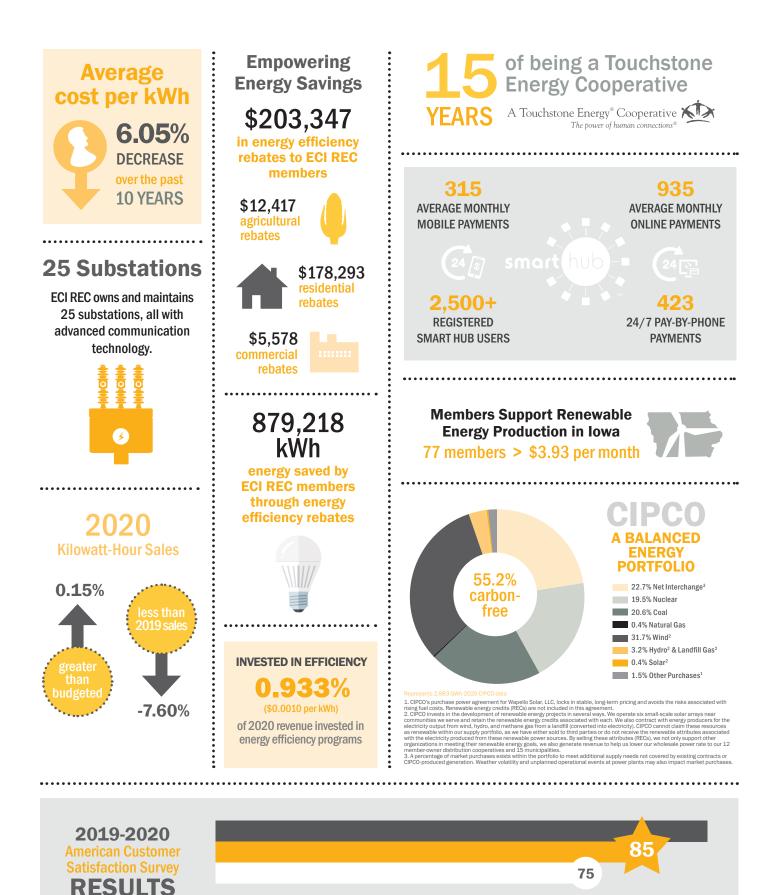
Colton, 3 years Apprentice Lineworker 2030 ANNUAL REPORT 5



John, 27 years Member Service Technician

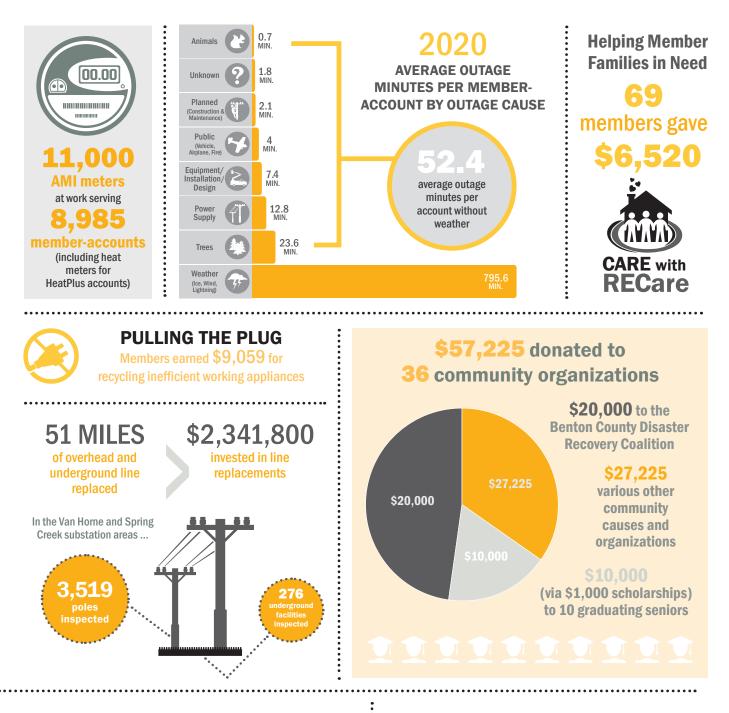
Kevin, 25 years Line Foreman





On a 100-point scale, ECI REC earned a score of 85. The average for Touchstone Energy Co-ops was 75.

---- 2020 Notable Numbers -





OUR MISSION

To demonstrate the advantages of the cooperative business model

OUR VISION

To make a difference in the lives of those we serve



MEETING AGENDA

June 17, 2021 10:30 a.m. - Login opens 11:00 a.m. - Business meeting begins

Call to Order

Invocation

Introduction of Directors *Steve Rau, President*

Reading of Affidavit of Mailing of Notice of Annual Meeting Ryan Kress, Secretary/Treasurer

Approval of Agenda Ryan Kress, Secretary/Treasurer

Minutes of Last Annual Meeting *Ryan Kress, Secretary/Treasurer*

Recognition of Former Director Al Albers Steve Rau, President

Introduction of Attorney *Steve Rau, President*

Reading of the Nominating Committee Minutes and Election Results Julie Pulkrabek, Attorney

Adjournment of Business Meeting

2021 Annual Meeting Prizes

- 12 \$50 bill credits will be randomly selected from members who voted.
- Two electric leaf blowers will be given away as grand prizes this year. One winner will be randomly selected from the group of members who join the virtual meeting, and a second winner will be randomly selected from members who voted. Ballots need to be submitted by June 14.
- Prize winners will be announced following the meeting. Winners will receive a notification via email and/or USPS mail.

Phone: 319-443-4343 Toll free: 877-850-4343 Fax: 319-443-4359 Email: ecirec@ecirec.coop Website: ecirec.coop Facebook: www.facebook.com/ eastcentraliowarec S STRONG EMNSNO **,200 MEMB**

HOW DO I ATTEND THE ANNUAL MEETING?

Please visit our website at www.ecirec.coop to access our virtual Annual Meeting of the Members. The virtual meeting room will open at 10:30 a.m.