



ECIREC 2018 Highlights & Stats

THE VALUE OF YOUR **COOPERATIVE**

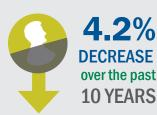
The average electric co-op household in lowa spends about \$5 a day on electricity.





For the cost of a specialty coffee drink, you get 24 hours of safe, reliable power.

Average cost per kWh



Empowering Energy Savings

\$235,419

in energy-efficiency rebates to ECI REC members

\$29,290 agricultural rebates





\$183.657 residential rebates


\$40,472 commercial rebates



18 of 25 **ADVANCED**

COMMUNICATION **TECHNOLOGY**

As of year-end 2018, 18 of ECI REC's 25 substations were upgraded with higher voltage capacity and/or electronic reclosers.



1.56 million kWh

energy saved by **ECI REC** members through energyefficiency rebates



2018 Kilowatt-Hour Sales

4.3%

4.6%



greater than

2017 sales

INVESTED IN EFFICIENCY

(\$308,382)

of 2018 revenue invested in energy-efficiency programs

of being A Touchstone Energy Cooperative A Touchstone Energy® Cooperative

POWER SUPPLIER ANNOUNCEMENTS

CIPCO + Clenera = Midwest's largest solar project







CIPCO ENERGY PORTFOLIO

42.8% Coal

32.6% Nuclear 20.7% Wind

3.1% Hydro & Landfill Gas

0.4% Natural Gas

0.3% Solar

0.1% Other Contract Purchases

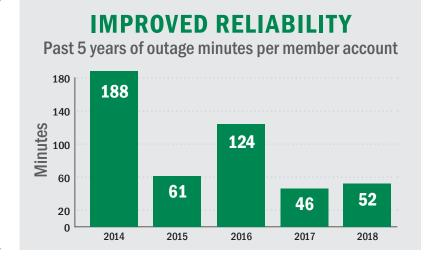
carbon-free resources

Members Support Renewable Energy Production in Iowa 86 members > \$3.93 per month



guided by **COOPERATIVE PRINCIPLES**

- 1. Open and Voluntary Membership
- 2. Democratic Member Control
- 3. Members' Economic Participation
- 4. Autonomy and Independence
- 5. Education, Training, and Information
- 6. Cooperation Among Cooperatives
- 7. Concern for Community





AMI meters installed to all 8.811 member-accounts, including heat meters for **HeatPlus accounts**

80 MILES

of overhead and underground line replaced

\$3,090,482 invested in line replacements





Helping Member Families in Need

68 members gave \$4,985

All-Electric Open House

100+ guests

HOMEOWNERS: RYAN & KAIDY RASMUSSEN





23 consecutive years NRECA CERTIFICATE OF SAFETY ACHIEVEMENT


Board Directors & Territories

From 10 to 8

Members approved a plan to decrease the number of **Cooperative Board Districts.**

From 2 to 1

The service territory will no longer have a southern and northern district.



More than \$35,000 donated to **21** community organizations Local/county Community organizations: económic Scholarships: development: School \$10,000 \$13,640 functions: \$1,360 Health/safety Youth organizations Tour: \$2,535 \$6,575 **\$1,000** scholarships to **10** graduating seniors

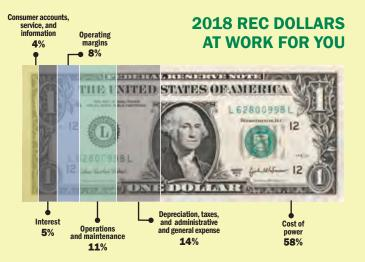
Financials

STATEMENT OF REVENUE AND EXPENSE

REVENUE Operating Revenue and Patronage Capital	.2018 .\$22,348,986	2017 \$22,099,544
EXPENSE Purchased Power	\$620,343 \$476,395 \$315,971 \$1,257,819 \$2,158,554 \$22,302 \$1,138,712	\$12,943,346 \$1,853,939 \$534,393 \$497,529 \$314,528 \$1,296,467 \$1,867,469 \$22,093 \$1,015,599 \$52,506 \$20,397,869
Operating Margins	\$76,350 \$764,908 \$168,844	\$1,701,675 \$ (779,772) \$1,014,757 \$163,188 \$2,099,848

BALANCE SHEET

ASSETS	\$12,739,614 \$56,550,065	2017 \$13,653,313 \$50,531,042 \$64,184,355
LIABILITIES Total Current & Accrued Liabilites Total Fixed Long-Term Debt & Deferred Credits Total Margins & Equities Total Liabilities & Other Credits	\$31,218,430 \$34,450,816	\$4,070,454 \$27,323,993 \$32,789,908 \$64,184,355
COMPARATIVE OPERATING STATISTICS Miles of Line Energized	177 9,563 227,601,806 \$12,971,319	2,279 109 9,442 218,367,811 \$12,922,574 4.85%
OPERATING REVENUE	2,052 \$210.38	\$22,059,925 1,981 \$210.19 \$0.1061
CFC Other	\$400,000	\$26,439,038 \$400,000 \$26,839,038



2018 President & CEO Message



STEVE RAU. President



STEVE MARLOW, CEO

Building Beyond the Lines

IN 2018, EAST-CENTRAL IOWA REC continued to navigate our Cooperative through a time of change in the energy industry. With an eye on the future, we worked to build on current and new technologies-going beyond lines and poles—to improve quality of life for our membership and the communities we serve.

Our mission is to demonstrate the advantage of the cooperative business model. Not only do we keep the seven cooperative principles at the forefront—we find innovative ways to deliver safe, affordable, and reliable electricity in an environmentally friendly manner. Our dedicated team provides value-added service and strives each day to implement sustainable solutions that are in the best interests of the Cooperative, our membership, and our communities.

At ECI REC, we do more than just provide electricity. We power lives and empower the communities we serve. As the electric utility business continues to evolve, we remain committed to going beyond to keep your lights on.

We Want To Stay **Connected With You!**

ECL REC is focused on its members.



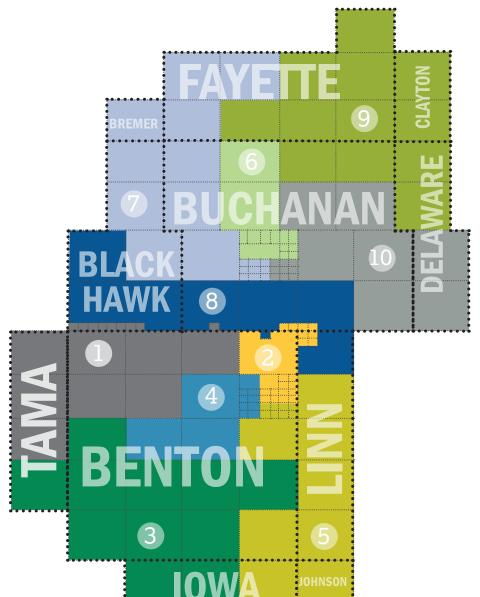
Like us on Facebook to access quick notes about ECI REC happenings.



More in-depth information can be found at ecirec.coop.



Regular newsletters and bill inserts in your mailbox round out our options for you to stay in the know about your Cooperative.





Jeff Elliott Vice President Director since 1990 Board District 1



Assistant Secretary/ Treasurer Director since 2011 Board District 2



Allen Albers Director since 1985 **Board District 3**



Gary McKenna Director since 2016 Board District 4



Burt Byers Director since 2007 **Board District 5**



Donald Shonka Director since 2006 Board District 6



Jim Alberts Director since 2007 Board District 7



Nick Donlea Director since 2018 **Board District 8**



Steve Rau, **President** Director since 2005 **Board District 9**



Ryan Kress, **Secretary/Treasurer** Director since 2009 Board District 10



OUR MISSION

To demonstrate the advantages of the cooperative business model



OUR VISION

To make a difference in the lives of those we serve









Additional 2018 Notables

Cooperative Difference

Patronage Dividends

- » At its May Board meeting, the ECI **REC** Board of Directors approved the retirement of \$616,993-100% of 2003, 9.76% of 2015, and 5.49% of 2016 margins. 93% (6,584) of 7,065 recipients were active member-accounts.
- » In the past 10 years, ECI REC has returned \$5,427,553 to its members.

Keeping the Lights On

2018 outage minutes: second-fewest in history per member

Average: 52 minutes/member-account

- » 1.8 min planned construction/ maintenance
- » 2.6 minutes animal
- » 2.6 minutes unknown
- » 5.2 minutes public vehicle, airplane, fire
- » 9.0 minutes equipment/ installation/design
- » 9.2 minutes trees/vegetation
- » 10.7 minutes weather, ice, wind, lightning
- » 11.0 minutes power supply

Looking Out for You

In 2018, ECI REC staff and Board members were actively engaged in various legislative events in Des Moines.

» We carried messages to lawmakers supporting investment in renewable energy, workforce readiness in technical trades, safety and reliability, and vegetation management.

2018 Legislative Successes

» Federal geothermal tax credits reinstated retroactively through 2021 Iowa Energy Omnibus Bill, SF 2311—provides regulatory parity and clarity; ensures members' dollars are invested in only worthwhile energy efficiency; eliminates duplicative reporting to the lowa Utilities Board.

Energy Wise

Iowa Choice Renewables

» In a cooperative effort to best serve our members, ECI REC has partnered with nine other electric cooperatives to form a for-profit company. Iowa Choice Renewables has been developed to offer services that complement traditional electric utility service. ICR offers turnkey solar systems

that can be sized, purchased, installed, and connected to the power grid. You don't have to be a member of one of the participating electric cooperatives to purchase our products.

Community Connected

Career Day Speakers

» In 2018, ECI REC staff spoke at the annual Career Fair Day at East Buchanan High School in Winthrop and the Career Day held at Independence West Elementary School, highlighting working in the electric industry.

Washington, D.C., Youth Tour Participants

» Two high school juniors from ECI REC's service area, Sarah Collison and Brock Ortner, joined nearly 40 other lowa students for a trip to Washington, D.C., for the annual NRECA Youth Tour in June.

Safety

Move Over, Slow Down

» We began advocating for this lowa law requiring drivers to slow down for vehicles on the side of the road with flashing lights, including utility vehicles.

ECI REC Staff



Steve Marlow, 38 years CEO



Mike, 21 years Inventory/Maintenance Technician



Adam, 19 years Director of Member Service



Doug, 21 years SCADA Technician



Cole, 3 years Apprentice Lineworker



Bryce, 2 years Apprentice Lineworker



Holly, 12 years Consumer Services Representative



Braxton, 2 years Apprentice Lineworker



Molly, 18 years Consumer Services Representative



Robert, 7 years Information Services Technician



Colton, 1 year Apprentice Lineworker



Ben, 14 years Lineworker



Teresa, 27 years Manager of Finance and Consumer Service



Lisa, 17 years Manager of Communications



Nathan, 12 years Information Services Administrator



Jared, 7 years Lineworker



Josh, 1 year Apprentice Lineworker



Dave, 24 years Engineering Design Technician



Pat, 29 years Engineering Design Technician



Larissa, 15 years Staff Assistant



Gary, 44 years Operations Manager (Retired)



Scott, 5 years Engineering Technician



Robin, 8 years Consumer Services Representative



Dane, 5 years Lineworker



Kelly, 20 years Consumer Services Supervisor



Scott, 7 years Inventory/Maintenance Technician



Brian, 20 years Line Foreman



Travis, 16 years Lineworker



Tom, 28 years Line Superintendent



Jennifer, 23 years Cost Records Administrator



Teresa, 40 years Operations Assistant



Katie, 6 months Administrative and Benefits Assistant



John, 25 years Member Service Technician



Kevin, 23 years Line Foreman



Colton, 1 year Apprentice Lineworker

